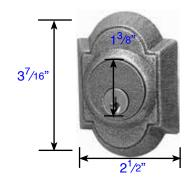
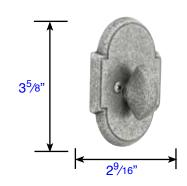


## **#1 Style Deadbolt**



Exterior Trim (8461)

- Projection is 5/8"
- 8361 same on both sides



Interior Trim (8461)

- Projection is 11/4"
- Thickness is <sup>1</sup>/<sub>4</sub>"

### **#2 Style Deadbolt**



≥ 2<sup>3</sup>/8" Dia.

Exterior Trim (8452)

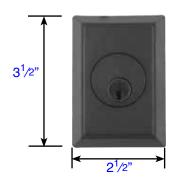
- Projection is 23/8"
- 8350 same on both sides



2<sup>3</sup>/<sub>8</sub>" Dia.

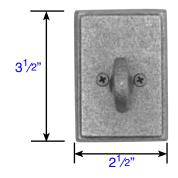
- Interior Trim (8452)
- Projection is 1<sup>1</sup>/<sub>4</sub>"
- Thickness is 1/4"

# #3 Style Deadbolt



Exterior Trim (8463)

- Projection is 21/2"
- 8363 same on both sides



Interior Trim (8463)

- Projection is 11/4"
- Thickness is <sup>1</sup>/<sub>4</sub>"



### Wrought Steel #2 Style Deadbolt, Single Cylinder (8352)

- Standard Door Thickness: 1<sup>3</sup>/8"- 2" Standard Components:
- Single Cylinder Tailpiece
- 2<sup>1</sup>/4" Deadbolt Mounting Screws
- Deadbolt Strike Plate

- Extended Door Thickness: 2"- 2<sup>3</sup>/4" Extended Components:
- · Long Single Cylinder Tailpiece
- 2<sup>1</sup>/2" & 3" Deadbolt Mounting Screws
- Deadbolt Strike Plate

- Extended Door Thickness: 2<sup>3</sup>/4"- 3" Extended Components:
- Extra Long Single Cylinder Tailpiece
- 3<sup>1</sup>/2" Deadbolt Mounting Screws
- · Deadbolt Strike Plate

#### Wrought Steel #2 Style Deadbolt, Double Cylinder (8350)

- Standard Door Thickness: 1<sup>3</sup>/8"- 2" Standard Components:
- · Long Double Cylinder Tailpieces
- 2<sup>1</sup>/2" & 3" Deadbolt Mounting Screws
- · Deadbolt Strike Plate

- Extended Door Thickness: 1<sup>7</sup>/8"- 2<sup>1</sup>/2" Extended Components:
- · Long Double Cylinder Tailpieces
- 3" & 3<sup>1</sup>/2" Deadbolt Mounting Screws
- · Deadbolt Strike Plate

### Wrought Steel #1 & #3 Style Deadbolt, Single Cylinder (8461 & 8463)

- Standard Door Thickness: 1<sup>3</sup>/4"- 2<sup>1</sup>/8 Standard Components:
- · Single Cylinder Tailpiece
- 2<sup>1</sup>/4" Deadbolt Mounting Screws
- Deadbolt Strike Plate

- Extended Door Thickness:  $2^{1/8}$   $2^{7/8}$ " Extended Components:
- Long Single Cylinder Tailpiece
- 2<sup>1</sup>/2" & 3" Deadbolt Mounting Screws
- · Deadbolt Strike Plate

- Extended Door Thickness:  $2^7/8$ "-  $3^3/8$  Extended Components:
- Extra Long Single Cylinder Tailpiece
- 3<sup>1</sup>/2" Deadbolt Mounting Screws
- · Deadbolt Strike Plate

# Wrought Steel #1 & #3 Style Deadbolt, Double Cylinder (8361 & 8363)

- Standard Door Thickness: 1<sup>3</sup>/4"- 2<sup>1</sup>/8 Standard Components:
- · Double Cylinder Tailpieces
- 2<sup>1</sup>/4" Deadbolt Mounting Screws
- · Deadbolt Strike Plate

- Extended Door Thickness:  $2^{1/8}$   $2^{7/8}$ " Extended Components:
- · Long Double Cylinder Tailpieces
- 2<sup>1</sup>/2" & 3" Deadbolt Mounting Screws
- Deadbolt Strike Plate



### Wrought Steel Single-Sided Deadbolts

#2 Style (8452)

- Standard Door Thickness: 1<sup>3</sup>/8"- 2 Standard Components:
- · Single Cylinder Tailpiece
- 1<sup>3</sup>/<sub>4</sub>" Deadbolt Mounting Screws
- · Deadbolt Strike Plate

- Extended Door Thickness: 2<sup>3</sup>/8- 2<sup>3</sup>/4" Extended Components:
- · Long Single Cylinder Tailpiece
- 2<sup>1</sup>/4" Deadbolt Mounting Screws
- · Deadbolt Strike Plate

- Extended Door Thickness:  $2^7/8$ "-  $3^3/8$  Extended Components:
- Extra Long Single Cylinder Tailpiece
- 2<sup>1</sup>/2" & 3" Deadbolt Mounting Screws
- Deadbolt Strike Plate

#### Wrought Steel Single-Sided Deadbolts

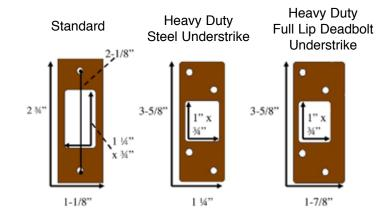
#1 Style (8461), #3 Style (8463),

- Standard Door Thickness: 1<sup>3</sup>/4"- 2<sup>1</sup>/8 Standard Components:
- · Single Cylinder Tailpiece
- 13/4" Deadbolt Mounting Screws
- · Deadbolt Strike Plate

- Extended Door Thickness:  $2^3/8$   $2^3/4$ " Extended Components:
- · Long Single Cylinder Tailpiece
- 2<sup>1</sup>/<sub>4</sub>" Deadbolt Mounting Screws
- · Deadbolt Strike Plate

- Extended Door Thickness:  $2^7/8$ "-  $3^3/8$  Extended Components:
- Extra Long Single Cylinder Tailpiece
- 2<sup>1</sup>/2" & 3" Deadbolt Mounting Screws
- Deadbolt Strike Plate

#### **Deadbolt Strike Plates**



TS-DB REV17A 05/12/2017