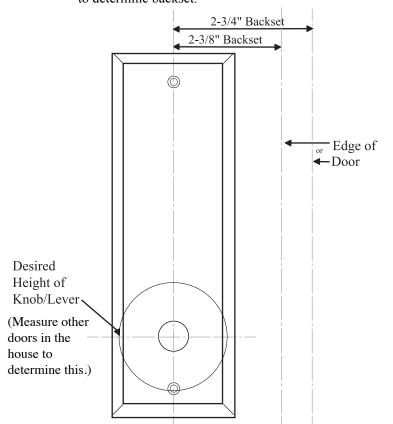
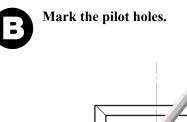
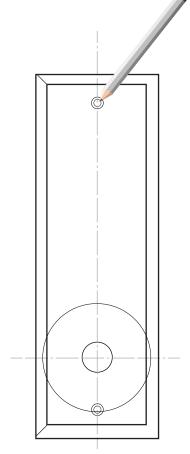


Determine backset (distance between endge of door and center of tall plate.) Check other doors in the house to determine backset.

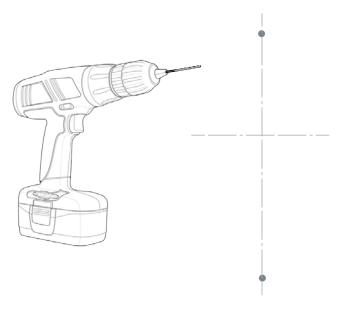








Using a 7/64" bit, drill pilot holes for the mounting screws 3/4" deep.





**Insert the** mounting screws and tighten until snug.

